



# ENDEAVOUR BOREE REGATTA



## 18th – 20th October 2024 BONNA POINT RESERVE — KURNELL

www.boreeregatta.org.au





#### THE BOREE - REGATTA

#### **A Short History**

The first Boree, in September 1965, was held in the grounds of North Caringbah Primary School and was limited to Cubs, Scouts, Venturers and Rovers of the then Caringbah District. Following a successful Regatta for 1st Cronulla's 60th anniversary, it was decided by the districts to combine the two events. Thus a full weekend of activity became the "Boree - Regatta" in 1976.

From the beginning, members of the Girl Guides Association were guests and over the years we have gradually progressed into a joint Scout-Guide venture which usually takes place on the third weekend of October each year. It is supported by the groups from the South Metropolitan Region Scouts and the Southern Sydney Rivers Region Girl Guides.

We are extremely grateful to the Sutherland Shire Council which makes the reserve available to us and are generous with support in many ways.

The present aim of the weekend is to share the Boree Fire of Friendship with young members of both Movements.

We invite the Community to come and share the Boree warmth by observing youth enjoying some of the skills learnt during their Scout/Girl Guide activities.

\* \* \* \* \* \* \* \* \* \*





#### CHAIRMAN'S MESSAGE

As Chairman of Boree Regatta, I am honoured to follow in the footsteps of David Leivesley. Boree Regatta holds a special place in my heart, filled with cherished memories. This event uniquely brings together all sections of both guides and scouts for a weekend of land and water activities in one camp. The JOTA activity stands out as an incredible experience for our Joeys and Pre Junior guides, connecting them with youth members overseas. I take joy in seeing the junior guides and cub scouts navigate their rafts to the finish line, the laughter from the guides and scouts when water bombs from their ballista nearly reach the land activities leaders, and the pride from all section leaders and youth members in the towering flagpoles on the parade ground, each unit striving for the tallest. Above all, I treasure witnessing the camaraderie and teamwork among scouts and guides as they unite to achieve their goals and enjoy each other's company.

My goal for this event remains centred on preserving the traditional activities that make Boree Regatta so memorable, while actively seeking input from our youth and leaders to make improvements. In response to valuable feedback, we have brought back night-time entertainment with a disco. This year, the beloved disco will return alongside a new activity.

Now, it's time to teach traditional knots and skills to our youth, enabling them to craft successful ballista's and rafts, or even compete for the esteemed 'Knotting Relay' award. Last year, this honour went to 2<sup>nd</sup> Sutherland Scouts and 1<sup>st</sup> Caringbah Cubs. This camp isn't just about having fun: it's also about learning bushcraft and camp craft. Congratulations to 2<sup>nd</sup> Mortdale Guides for earning the Cook Shield and 2<sup>nd</sup> Panania Scouts for winning the Kurnell Shield.

Last year's committee worked tirelessly to make the event a success. I extend my gratitude to our dedicated committee, face-to-face leaders, and Rovers for their unwavering support and proactive assistance throughout the event. We are seeking new members to join our committee to ensure the continuity of this event for our youth. If, interested, please reach out to me or a committee member.

We hope you enjoy this year's Boree Regatta event and look forward to your feedback to make sure that we provide our youth with an exciting event and ever-lasting memories.

Dee Walkerden Endeavour Boree Regatta Chairman





#### **REGISTRATION FEES**

All participants <u>must</u> be financial members of the Scout or Girl Guide Associations. All groups/units must submit completed application & attendance forms by the closing date 4th October 2024. Applications received by 20th September 2024 are eligible for the early bird discount, as per the application form.

Pre Junior Guides, Joey Scouts and Leaders- \$10.00\* each (\*no early bird discount available)

All other participants and their Leaders - \$40.00. Parent helpers can attend at no charge (no badge provided) but must have a current Working with Children Check and/or Police Check as required by Guides or Scouts.

Camp fees include one embroidered camp badge and JOTA participation.

Applications MUST be paid in full prior to the event.

#### **Registration Process for Scout Groups**

 Step 1: Register as a Group (or individual) in EMS https://events.nsw.scouts.com.au/event/1894

If ordering lunches complete the online order form Lunch Order Form

Once registration is complete remind your Group to complete their payments and E-Permission form.

#### **Registration Process for Guide Units**

Step 1: Complete the Guide application form emailed to your Unit.

#### Registration remaining steps for both Guides and Scouts

- Step 2: Once application has been received by the registrar, an invoice will be sent for payment.
- Step 3: Direct deposit your payment to:
   Endeavour Boree Regatta
   062-150 00904469
   Using your unit/troop/group name in the description
- Step 4: Email a copy of the bank transfer receipt to registrar@boreeregatta.org.au
   Applications cannot be processed without confirmation of payment.





Alternatively, send your cheque to:
 Registrar - Boree Regatta
 c/- PO Box 424
 GYMEA NSW 2227

Preferred method of payment is direct deposit: Endeavour Boree Regatta. CBA Cronulla BSB 062-150 Account No 00904469

**NO NEW** applications will be accepted on the day of the event. **No refunds** for non-attendance will be given.

DON'T FORGET – you need to Check In at the hospitality tent upon arrival for security reasons.

CHECK IN will be open on FRIDAY 18th from 5.00-10.30pm and SATURDAY 19th from 8.00-9.30am

A LEADER OR ADULT REPRESENTATIVE MUST CHECK IN YOUR UNIT/TROOP UPON ARRIVAL. THIS IS FOR SECURITY REASONS.

The OPENING CEREMONY will be held on SATURDAY 19th at 9.30am.

The CLOSING CEREMONY will be held on SUNDAY 20th at 4.00pm.

NO CARS TO BE DRIVEN ONTO SITE UNLESS TOWING A TRAILER OR CARRYING CAMPING GEAR. CARS MUST BE REMOVED AS SOON AS THEY ARE UNLOADED.







#### **BONNA POINT RESERVE**

The Boree Regatta is extremely thankful to Sutherland Shire Council for providing us with the use of this reserve. We would appreciate your assistance with observation of the following conditions of use of the reserve:

- > Alcohol is not permitted on the reserve, as it is a Sutherland Shire Council Alcohol Free Zone.
- ➤ No glass containers/bottles are permitted on the reserve.
- ➤ Vehicles will only be permitted on the reserve on Friday night, and Sunday afternoon (after completion of activities) for the purpose of unloading and loading camping and activity equipment. All others are requested to park in the public parking area and walk to their designated camping area.
- ➤ No vehicle is to be left parked on the reserve. Vehicles can be parked in the public parking area for the duration of the weekend.
- ➤ Please do not park outside the Catamaran Club or in their rigging area at any time over the weekend refer to aerial map.
- ➤ Please remember, parking around the boat ramp is for <u>cars with trailers</u>. You will be booked if you park in this designated area without a trailer.
- The Boree Regatta committee will take no responsibility for any fines received.
- Please refrain from using the playground during the event.
- Please arrange to take all recycling home with you.
- > Please arrange to take excess rubbish home with you.

#### **TOILETS**

The committee would like to thank everyone for helping to keep these facilities in good working order. Every unit/group will be allocated a roster time to clean the toilets, and the cleaning materials can be found in the hospitality tent.

When it is your turn, please make sure you complete the following tasks.

- Remove all rubbish from within the cubicles.
- Wipe down all surfaces with disinfectant
- Refill toilet paper holders
- Replace empty hand sanitiser bottles
- Hose and sweep floors
- Refill water tanks.









#### **Reserve and Camping Area Vehicle Access Hours**

For everyone's security, the gate to access the reserve will be open at the following times.

Friday 3.00 pm - 10.00 pm

Saturday AM – on Request only

Sunday After land activities

Please follow the instructions given by the Boree Regatta car park staff on the day.

To assist the organising committee, and to notify attendees of any car parking issues, please display the parking template on the dashboard or your vehicle, with your Group and mobile contact number.

#### THE SPEED LIMIT WITHIN THE RESERVE IS WALKING PACE WITH HAZARD LIGHTS ON, AT ALL TIMES.

PLEASE NOTE: GROUPS RESERVING AREAS FOR CAMPING, PRIOR TO THE GATES OPENING, IS NOT A GUARANTEE THAT THIS AREA WILL REMAIN AVAILABLE FOR THAT GROUP.

Please remember, a lot of the spaces in the public car park are for vehicles with trailers as per the aerial map. If you park here and you do not have a trailer attached, you may be booked by the Council Rangers. The Boree Regatta Committee take no responsibility for fines received by drivers who do not park in accordance with the signs.

Thank you for your assistance with these matters.

Boree Regatta Committee

## **Endeavour Boree Regatta Evacuation Plan**



R emove people from immediate danger, do not block driveways

A lert the Alarm to HQ staff

C ontain fire if safe

E vacuate make sure you have your first aid

E = Evacuation



#### **General Evacuation Guidelines**

- Remain calm and alert.
- Follow instructions of headquarters staff and emergency services.
- Assist others where possible.
- Ensure that you have your first aid kit and permission notes for headcounts.





#### **FIRST AID**

First Aid facilities and staff are offered at the Boree Regatta for significant injuries and treatment. This tent is staffed by volunteers, and to help streamline the process, please remember the following process to deal with incidents requiring first aid treatment.


All groups will be asked to supply an adult leader to assist with triage and the completion of paperwork at the first aid tent. Your designated rostered time will be advised upon Check In.

All groups in attendance are required to provide their own first aid kit for treatment of minor injuries. All groups are to maintain a register on site containing all Ooperoo/ADM27-28 forms of attendees.

All first aid incidents should, at first be dealt with by the unit/troop leader or other authorised personnel. The relevant incident reporting forms should be completed and lodged at the first aid tent after treatment is completed.

For any incidents requiring further treatment, the injured person can attend the first aid tent who will follow up with their relevant leader. The leader will then be requested to complete the relevant incident reporting form during the treatment process.

For the sake of everyone's health and well being, please remind all members that they must be wearing a hat, shirt (no singlets) and closed in shoes (no thongs or crocs) at all times, reapply sunscreen every 2-4 hours, and drink plenty of water to prevent dehydration.







#### COMMITTEE

Chairman Dee Walkerden Honorary Secretary Gillian Hardy

Boree Controllers Parrish Hull and Bryan Davison

Regatta Controller Ken Foskey

Joey/PJ Guide Programme

Venturer/S Guide Programme Andrew Hay and Karen Fisher Camp Wardens Deb Unwin and Peter Jamieson

Central Recorder
Scouter-in-Charge
Guider-in-Charge
Registrar
Assistant Registrar
Alex Baehnisch
Peter Jamieson
Jane Early
Sara Early
Samantha Reidy

Assistant Registrar Treasurer

JOTA Co-ordinator Paul Howarth

Safety Boat Marshall

First Áider Claire Stafford
Assistant First Aider Matilda Baehnisch

Sites and Services
Website Coordinator

Hospitality Shortland Trefoil Guild

THANKS TO: Sutherland Shire Council NSW Maritime

St George Amateur Radio Society

PATRON: Malcolm Kerr

#### **LOST PROPERTY**

Lost property can be collected or dropped off at **Registration tent**. If lost property is not claimed within 3 weeks of the camp, it will be disposed of.





#### **GENERAL INFORMATION**

Theme: "Space"

How to apply: Complete the application form and return no later than 4th October 2024. This year we are trialling a new application process for the Scouts using the events website. Guides will continue to use the current application form. Any queries please contact the Registrar, at registrar@boreeregatta.org.au.

- All participants <u>must</u> be registered financial members of the Scout or Girl Guide Association for insurance purposes. The names of all participants, leaders and <u>helpers</u> are to be listed on the attendance form and sent in with the application form. All adults must have completed WWCC. All attendees must complete the relevant health and safety forms for their organisation.
- 2. Leaders are to be in attendance and in charge of their units/groups at all times and need to read and understand the rules and regulations of the camp, land and water events.
- 3. Boree Regatta Committee members will be identified by green Boree Regatta scarves. Their instructions should be carried out in the cheerful manner we expect of both organisations. Any queries, please ask one of the committee members.
- All meals to be catered by each registered group. Gas cooking only. NO OPEN FIRES.
  There will be a sausage sizzle on Saturday and Sunday lunch for those who wish to preorder.
- 5. The hospitality tent is available to Adults only, 24 hours for tea and coffee free of charge. The mugs are to be used only in the tent or bring your own to take away.
- 6. Evening entertainment will be provided, and leaders must supervise youth members at all times. Leaders, please ensure that your unit/troop is properly supervised in the evening, and inside your campsite at the designated time.
- 7. Guides/Scouts Own: No central activity will be arranged. Please organise your own service to be held in your campsite
- 8. JOTA is available on the weekend, apply at Check In. Badge available for participants.

#### **BASIC RULES for the CAMP**

- Scarves or unit / group shirts are to be worn at all times. No singlet tops. Closed in footwear to be worn in park and beach areas at all times. NO CROCS. Uniform to be worn at opening and closing ceremonies.
- ➤ ALL units/groups must be in the charge of a Leader at all times. No unit/group member is to leave the park or to be left unsupervised. No Leader is to leave camp without advising the relevant Scout or Guide Leader-in-Charge.
- ➤ Leaders will accompany unit/group to activities, both day and evening, and remain with them. Helpers will be rostered from each unit/group to assist at land and water events to ensure smooth running. Helpers, please make yourself known to the water or land activities supervisor on the day.
- ➤ The judges' decision is final and no correspondence will be entered into.
- Check with the Registrar at Check In for location of your campsite.
- Security ID bands must be worn by attendees at all times.



### JOTA 2024 AT THE BOREE REGATTA



Jamboree On The Air, JOTA, is a combined, worldwide activity between Guides, Scouts and Amateur Radio groups that takes place during October each year. The Amateur Radio network is used so that Guides and Scouts can talk to each other and exchange information and ideas — a Jamboree on the air.

2024 is the year of the 67<sup>th</sup> Jamboree On The Air. The first JOTA was held in conjunction with 50th Anniversary of Scouting in 1957, after being devised by Scout Leader and amateur radio operator Les R Mitchell G3BHK.

A JOTA radio station is one of the activities provided during the Endeavour Boree Regatta, at the Bonna Point Reserve (near Kurnell), with the grateful assistance of The St George Amateur Radio Society Inc (SGARS).

There is a choice of two different activities provided at the JOTA radio station.

**ON AIR** – [group (unit / troop) activity] – Duration 30 minutes - An opportunity to make voice contact with other Guides and Scouts, somewhere in the world, and exchange information and ideas about their favourite guiding or scouting activities.

Amateur Radio operators will use a selection of different communication mediums from traditional short wave (HF-SSB), FM (frequency modulation) bands, to modern digital communications modes. The Boree Regatta JOTA call sign is VK2LE.

**TREASURE (FOX) HUNT** – [group (unit / troop) activity] – Duration 20 to 30 minutes - Two covert radio transmitters (the TREASURE) will be hidden within the Boree Regatta camp site. Guides and Scouts will have an opportunity to HUNT for the hiding place using radio direction finding equipment. The techniques used are similar to WWII spy transmitter detection — but the equipment is a little more modern.

**JOTA HANDBOOK FOR LEADERS** - More information about JOTA at the Boree Regatta can be found in the JOTA Handbook for Leaders, including preparing for your visit to the JOTA radio station, sample questions to use on air, advise on child safety on air, fox hunting and radio challenge badge.

Copies of the handbook will be available from the registration tent or as a download from www.jota.sgars.org web site by following the "Endeavour Boree Regatta" on the top menu link.

**RADIO CHALLENGE BADGE** – Youth members can earn a Radio Challenge Badge by completing two activities from of three categories, Communication, Adventure and Discover. Some of these activities can be completed by attending the JOTA at the Boree Regatta. The radio challenge badge is open to both guides and scouts of all ages. Further information please refer to the JOTA Handbook for Leaders or visit www.jota.sgars.org

JOTA ACTIVITIES TIMETABLE - Leaders should select a suitable 30 minute time slot for your unit / troop, from the following timetable and register your booking(s) with the Boree Registrar, at the registration tent, from Friday afternoon.

Saturday 19 <sup>th</sup> October 2024	ON AIR Activity	FOX HUNT Activity
Pre-Junior Guides and Joeys ONLY	10:30 am to 12:00 Midday	10:30 am to 12:00 Midday
Open to all age groups	12:00 Midday to 18:00 (6pm)	12:00 Midday to 18:00 (6pm)
Open to all age groups	18:00 (6pm) to 22:00 (10pm)	CLOSED
Sunday 20 <sup>th</sup> October 2024	ON AIR Activity	FOX HUNT Activity
Open to all age groups	9:00 am to 12:00 Midday	9:00 am to 12:00 Midday

All participants will receive a JOTA 2024 badge.

SUPERVISION & PREPARATION - Leaders are requested to please maintain supervision of guides and scouts whilst attending the JOTA station. To help keep contacts with other JOTA stations interesting, we recommend guides and scouts come to JOTA prepared with topics to discuss with others on air.

INFORMATION - For more information contact;

Paul Howarth (JOTA Coordinator) Phone: 0423 454 626

Facebook: www.facebook.com/JOTAatBoree



#### **ENDEAVOUR BOREE REGATTA PROGRAM**

#### PRE JUNIOR GUIDES & JOEY SCOUTS

The Pre Junior Guide/Joey Scout programme is based on our core values of caring, sharing, participation and teamwork, rather than winning or losing. Everyone attending will be encouraged to "have a go".



Teams will be determined on the day, depending on numbers attending. If you don't have enough from your group to make up a team, we will make up a mixed team so that all of the youth attending can participate.

Time	Saturday 19th October
8.30	Check in unit/mob, collect badges.
9.30	OFFICIAL OPENING CEREMONY. ALL to attend.
10.00	MORNING ACTIVITIES (See page 15-16 for details) Welcome Buddies /Leader Briefing Astronaut Rap-Up Galactic Relay JOTA
12.00	**LUNCH**
13.00	AFTERNOON ACTIVITIES (See page 15-16 for details) Meteor Toss Space Ranger Rescue Planetary Pathway Moon Crater Lunar Splash
15.30	CLOSING CEREMONY – Presentation of Awards

#### **BOREE REGATTA ACTIVITIES**

#### PRE JUNIOR GUIDES & JOEY SCOUTS

**Note:** Each Unit / Mob may enter as many teams as they wish

#### **GALACTIC RELAY:** (Equipment supplied)

Participants of each team are spread evenly in a line between 2 buckets (approx ½ metre apart) the first one full, the second one empty. Each participant is given an empty plastic cup. At the signal to start, the first person fills their cup with water, and then tips it into the next person's cup. The water is passed down the line from person to person (cup to cup) and the last person tips their water into the empty bucket. Water is passed along this way until the second bucket is filled to a mark. There is no need to wait for



the water to reach the end of the line, the first person keeps filling and passing water to those behind. The winning team is the one to reach (fill to) the mark on the second bucket.

#### **JOTA:** (Equipment supplied)

The Joeys and Pre Junior-Guides have been allocated a specific time to attend the JOTA, just prior to the lunch break.

#### **SPACE RANGER RESCUE:** (Equipment supplied)

The participants will line up on a pre-determined track and will be allocated a pillowcase. At the mark, they will position themselves inside the pillowcase, and at the signal jump/run/etc to the end of the track and return.



#### **METEOR TOSS:** (Equipment supplied)

Teams will try and land their "cannon" in the hole. Each "meteor" will consist of a tennis ball or similar inside a knee high stocking. Participants must try and land their "meteor" inside the designated area marked on the ground.

#### **BOREE REGATTA ACTIVITIES (cont)**

#### PRE JUNIOR GUIDES & JOEY SCOUTS

#### **ASTRONAUT RAP-UP:**

**To bring:** 6 pack of toilet paper. One person is chosen to be "Astronaut", and the participants wrap them up using rolls of toilet paper. The teams will be judged on how well the 'Astronaut' can rap. At the end of the activity the "Batman" breaks out of the paper and everyone scrambles to clean up the mess (and put into garbage bags).

#### **PLANETARY PATHWAY:** (Equipment supplied)

Navigate the ocean. Teams must cross a grid of 5x5 squares one at a time. Safe squares have good conditions and dangerous squares have the risks inherent to boating. If a participant steps on a safe square they will be allowed to continue across the ocean. If a participant steps on a dangerous square they will be forced back to shore and the end of the line. The following team members will need to remember the correct route and your team can help each other. The game finishes when all of the team has crossed the ocean.



#### **MOON CRATER:** (Equipment supplied)

Build the biggest 'Crater' on the beach (sandcastle) in the available/allocated time. Craters will be judged on height, width, and creativity.

#### **LUNAR SPLASH:** (Equipment supplied)

A group activity to finish the day!

All of the participants make a group in the centre of a circle and the leaders, helpers and parents on the outside of the circle try to roll bouncy balls to hit the participants between the hip and the foot. Those that are hit must move to the edge of the outside circle. The game continues until there are only two participants left in the inner circle. They then join the outside of the circle for the next game if time permits.



#### **ENDEAVOUR BOREE REGATTA PROGRAM**

#### **JUNIOR GUIDES & CUB SCOUTS**

Time	Saturday 19th October
8.00	Check in unit/pack at Hospitality Tent.
9.30	OFFICIAL OPENING. ALL to attend.
10.00	Briefing for <b>ALL</b> leaders following opening.
10.15	LAND EVENTS: See pages 19 & 20 for details.  Moon Boots Astronaut Relay Lunar Module Rescue Star Burst Moon Walking All Systems Go Rocket Launch Space Station Disconnect
12.00	**LUNCH**
13.00	LAND EVENTS continue
16.00	BOREE KNOTTING CHALLENGE – Refer page 35
18.00	**DINNER** Each unit/pack to provide own meal
19.00	**DISCO** Each unit/pack to be under leader supervision
21.30	Inside own campsite
22.30	LIGHTS OUT

\*\* Land Events may not run in the exact order above \*\*

#### NO SWIMMING DURING EVENTS



#### **ENDEAVOUR BOREE REGATTA PROGRAM**

#### **JUNIOR GUIDES & CUB SCOUTS**

Time	Sunday 20th October	
07.00	Breakfast	
08.00	Guides/Scouts Own – Unit/Pack organised on your own site.	
08.30	Flag Break/Announcements. <b>ALL</b> to attend.	
09.00	BIATHLON (see page 22) — Regatta Shield	
09.30	CANOE RACE HEATS — See page 22	
10.30	CANOE RACE FINALS — King Neptune Trophy — Queen Neptune Trophy	
Note: All canoes to be removed from beach — ALL TO ASSIST		
12.00	**LUNCH**	
13.00	RAFT CONSTRUCTION —  Boree Regatta Gunnamatta Shield  (Points for Construction and Decoration).  Theme –"Space". See page 21 for rules.	
14.00	RAFT RACE – <b>Kontiki Trophy</b> — Line Honours Two (2) or more heats will be run, results on time.	
14.30	FUN EVENTS	
15.30	Fun Events finish — Assist with clear up.	
Note: All water craft to placed on trailers at completion		
16.00	CLOSING CEREMONY — Presentation of awards	

ALL PARTICIPANTS IN WATER ACTIVITIES MUST WEAR A PROPERLY FITTED AND SECURED PERSONAL FLOTATION DEVICE (PFD)

NO SWIMMING DURING EVENTS
CONDUCT OF ALL WATER EVENTS
SUBJECT TO WEATHER CONDITIONS

#### **BOREE** — Land Events

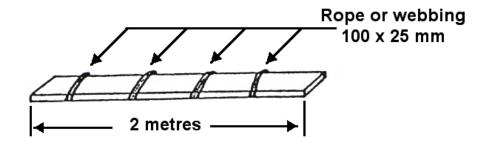
#### **JUNIOR GUIDES & CUB SCOUTS ACTIVITIES for TEAMS**

**Note:** Each Unit / Pack may enter as many teams as they wish (unless advised otherwise) but can only take out one (1) place in the finish.

**MOON BOOTS:** (Unit/Pack to supply equipment)

Each team to bring one pair of skis. Team: 4 people

*Method:* Each person to stand behind one another with their feet in the stirrups of the skis. By keeping in step, move along a set course. The winner is the first team to complete the course, with all members on the skis, in an upright position.



#### **ASTRONAUT RELAY:** (Unit/Pack to supply equipment)

Team: 6 people



To bring: 1 cardboard box containing 5 items of "Astronaut" essentials — back pack, helmet, gloves, belt and clipboard. *Method:* Three members of each team stand at each end of course. Each team to have the Astronuat essentials in the box at one end. The first team member dresses from the box, runs to other end and undresses. The second team member dresses and runs back to the other end, and so on until all members have had a turn dressing and running as the Astronaut.

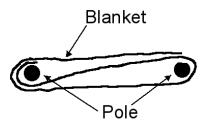
#### **LUNAR MODULE RESCUE:** (Unit/Pack to supply equipment)

Team: 5 people

To bring: 2 round staves eg broomsticks, 1 blanket, bike helmet with chin strap.

*Method:* Blanket to be folded as per sketch. The astronaut must wear a helmet whilst participating in activity and travel feet first. No pins allowed.

Result: Winning team is first team of 4 stretcher bearers carrying a stretcher complete with the astronaut, to cross the finish line in a safe manner.



#### **BOREE** — Land Events (cont)

#### **JUNIOR GUIDES & CUB SCOUTS**

STAR BURST: Team: Maximum 6 people

*Method:* Construct a scene in the sand significant to the camp theme – **"Space"**. No adults to assist.

#### MOON WALKING: Team: 6 persons

Method: All team members must stand on the first plank, and then pass the next plank along and place it on the ground in front of the first plank. All team members then walk onto the second plank, without touching the ground, pick up the first plank, pass it along, and place it in front of the second plank. Team progresses along each plank until they reach the finish line. The first team to complete course wins. Equipment supplied.

#### ALL SYSTEMS GO: Team: 6 people

*Method:* Team members 1, 3, 5 to the far end of the field. Balancing the ball on top of the pipe, number 1 runs through a set of obstacles to the other end of the field, changes to number 2 runner who runs back through the obstacles, and so on until all members have run the course.

Equipment supplied



ROCKET LAUNCH: Team: 3 people

To bring: 2 pieces of car inner tube — 5 cm (2") wide, plus

spares.

*Method:* Teams to run a course of approximately 40-50 metres

with their legs strapped together.

**SPACE STATION DISCONNECT:** Team: Equal Numbers

*Method:* Two equal numbers of people stand on each end of the rope and pull. First team to pull the other team past the line wins. *Equipment supplied*.

#### REGATTA

#### **JUNIOR GUIDES & CUB SCOUTS**

#### Raft Rules and Regulations

#### 1. Construction

- i All units/packs must register with Regatta Controller **before starting** construction.
- ii Raft construction, place and time will be announced by the Regatta Marshal.
- iii Rafts to be made from drums (steel or plastic) with timber frames lashed together with rope or cord.
- iv There are to be no protruding items on any raft.
- v Each group entered are to build their own raft. No group may borrow a ready-built raft. **Rafts may NOT be partially built.**
- vi Each unit/pack can enter more than one raft.
- vii One (1) adult may assist with construction, and construction can be a group effort.
- viii Each raft can only be entered once in the line honours time trial heat. All heats are timed NO Finals.
- ix Rafts must be raced as decorated theme "Space"
- x Rafts may not be moved to the start without permission of the Regatta Marshall.
- xi All debris to be collected and removed.
- xii Craft not meeting construction rules may participate but will not be awarded points.
- xiii Fun races will be run after the timed races. No points will be awarded for these. **Remember: your raft may not survive more than one race.**

#### 2. Raft Propulsion

- i Raft may be propelled by any method except:
  - power driven ie. fuelled motor system or batteries
  - · attached oars or sails
- ii All crew members must be wholly on the raft. Legs or arms only allowed in water once raft is under way.
- iii Team to consist of not more than six youth members.

#### 3. Safety

- i P.F.D.s (Lifejackets) and closed in shoes **must** be worn (NO CROCS).
- ii All rafts must be inspected for safety prior to launch
- iii The Regatta Marshall has the right to exclude any raft from racing for safety reasons.

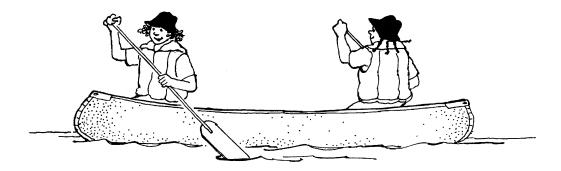
#### 4. Points

- Points out of 10 will be awarded in each of the following categories – construction and decoration. Overall winner will be the team with the most points.
- ii Line Honours (Fastest time) for the **Kontiki Trophy**.
- iii In any dispute or protest that is not resolved by the Regatta Marshall, the decision of the Committee Representative will be final.



#### **CANOE RACES**

- Heats will be held in the following age groups:
  - 7 Years
  - 8 Years
  - 9 Years
  - 10 Years
- Entrants to bring own P.F.D.s, if possible. P.F.D.'s to be shared with others.
- Proper fitting P.F.D.s must be worn on water.
- Closed in shoes must be worn at all times (NO CROCS).
- Crews to return canoes to starting points after heats/finals.
- All canoes must be Guide/Scout approved.
- Leaders must be in attendance with unit/group at water at all times.



#### **BIATHLON**

Teams will each have 2 people.

- ➤ Races will be run in age groups 7 years, 8 years, 9 years and 10 years.
- Course to be set by the Regatta Marshall on the day.
- Race will be conducted according to the following legs:
  - · First leg both people to run from start to canoes
  - · Second leg both people to paddle canoe (P.F.D.s **must** be worn).
  - · Third leg both people to run to finish line.

#### **ENDEAVOUR BOREE REGATTA PROGRAM**

#### **GUIDES & SCOUTS**

Time	Saturday 19th October
8:00	Check in unit/troop at Hospitality Tent.
9:30	OFFICIAL OPENING. <b>ALL</b> to attend.
10:00	Briefing for <b>ALL</b> leaders following opening.
10:15	CANOE HEATS — See page 29
	CANOE FINALS — Wanda Shield
11:45	KAYAK HEATS — See page 29
12:45	KAYAK FINALS— Burraneer Shield
13:00	**LUNCH**
14:30	RAFT CONSTRUCTION — <b>Taren Point Shield</b> (Points for Construction, Decoration and Racing) Theme – " <b>Space</b> ". See page 28-29
15:30	RAFT RACE – Gunnamatta Trophy — Line Honours
16:00	All assist moving equipment
16:00	BOREE KNOTTING CHALLENGE — See page 35
18.00	**DINNER** Each unit/troop provide own meal
19.00	**DISCO** Each unit/troop to be under leader supervision
21:30	Inside own campsite
22.30	LIGHTS OUT

#### **ENDEAVOUR BOREE REGATTA PROGRAM**

#### **GUIDES & SCOUTS**

Time	Sunday 20th October	
7.30	Kayak Marathon. Preregistered participants, only 1 per group.	
8.00	Guides/Scouts Own – Unit/Troop organised on your own site.	
8.30	Flag Break/Announcements. <b>ALL</b> to attend.	
9.00	Land Events. See pages 25 to 27	
12.00	Moon Boots Space Food Sticks The Eagle Has Landed Lunar Module Rescue Houston We Have A Problem Space Station Disconnect Moon Shot - Shot Put Ballista — Restricted - Shot Put Ballista — Open	
13.00	Land Events continue	
14.30	Finish of Land Events. Dismantle campsites	
Please Note: All to assist with packing up of land equipment		
16.00	CLOSING CEREMONY — Presentation of Awards	
** Land Events may not run in the exact order above **		

\*\*Campsites will be inspected for final points up until midday\*\*

#### ALL PARTICIPANTS IN WATER ACTIVITIES MUST WEAR A PROPERLY FITTED AND SECURED PERSONAL FLOATION DEVICE (PFD)

NO SWIMMING DURING EVENTS CONDUCT OF ALL WATER EVENTS SUBJECT TO WEATHER CONDITIONS

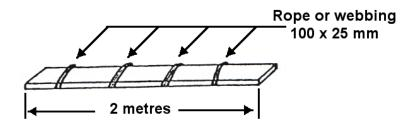
#### **BOREE** — Land Events

#### **GUIDES & SCOUTS ACTIVITIES for TEAMS**

**MOON BOOTS:** (Unit/Troop to supply equipment)

Each team to bring one pair of skis. Team: 4 people

*Method:* Each person to stand behind one another with their feet in the stirrups of the skis. By keeping in step, move along a set course. The winner is the first team to complete the course, with all members on the skis, in an upright position crossing the line.



**SPACE FOOD STICKS:** (Unit/Troop to supply equipment)

Team: 3 people

To bring: Pre-mixed PLAIN pancake mix. Plate. Butter or oil. Frypan (**NO teflon or non-stick pans or egg lifters**). Old enamel plate, scone tray or baking dish to make a fire on. Sand must be placed **under** the tray. Matches and firewood per team. Bucket.

#### \*\*No firelighters, paper or any flammable liquid allowed\*\*

Method: Make fire on dish and cook pancake. Pancake must be tossed to turn. Pancake to be minimum 10cm (4") diameter. A 4th person can be used as catcher only if pancake looks like missing pan. Take to the nearest marshall when cooked. **Taster to decide final position.** Judging based on how quickly cooked, size, taste and decoration.

Note: Each team MUST have a bucket of water to extinguish fire after event.

#### **THE EAGLE HAS LANDED:** (Unit/Troop to supply equipment)

6 people - maximum

To bring: Round staves eg broomsticks — max. 3cm diameter / 1800mm long (no bamboo). Lashing rope. (No wedges). Note: Stockings may be used for lashing. Guy ropes — for support. Flag (max 50cm x 50cm) — 'Space'.

Method: Poles to be erected in the vertical position. The first pole to have the flag (can be broken) and halyard attached. Fifteen minutes will be given to erect the flagpole. Result: Greatest standing length in given time. Pole must not vary more than 20 degrees from vertical.

#### **LUNAR MODULE RESCUE:** (Unit/Troop to supply equipment)

Team: 5 people

To bring: 2 round staves eg broomsticks, 1 blanket, helmet

with chin strap.

Method: Blanket to be folded as per sketch. The pirate must

wear a helmet whilst participating in activity and travel feet first. No pins allowed.

Result: Winning team is first team of 4 stretcher bearers carrying a stretcher complete with the teacher, to cross the finish line in a safe manner.



#### MOON WALKING: Team: 6 persons

Method: All team members must stand on the first plank, and then pass the next plank along and place it on the ground in front of the first plank. All team members then walk onto the second plank, without touching the ground, pick up the first plank, pass it along, and place it in front of the second plank. Team progresses along each plank until they reach the finish line. The first team to complete course wins. Equipment supplied

#### **HOUSTON WE HAVE A PROBLEM:** (Unit/Troop to supply equipment)

Team: 6 people

To bring: Punk/kindling. Matches, Bucket.

*Method:* Build a volcano around the chimney provided. Tunnel through to the chimney at the base of the volcano. Remove the chimney before you light fire inside the tunnel. First team with

smoking chimney is the winner.



Blanket

Pole

#### **SPACE STATION DISCONNECT:** *Team:* Equal Numbers

*Method:* Two equal numbers of people stand on each end of the Rope and pull. First team to pull the other team past the line wins. *Equipment supplied.* 

#### **MOON SHOT** (Unit/Troop to supply equipment)

All ballista must be constructed on site using ropes/lashing and timber. NO BOLTS OR SCREWS.

#### ROMAN BALLISTA — RESTRICTED:

To be made from a maximum of 12 staves eg broomsticks, except the first pole, which may be any length. See rules and sketch below. Ballista must not be pre-constructed. No adult assistance.

#### ROMAN BALLISTA — OPEN:

May be based on sketch below or your own design. Any sized wood may be used. *Note:* Rubber cannot be used to propel shot. Bring all necessary equipment. See rules below.

#### **ROMAN BALLISTA RULES FOR BOTH CATEGORIES:**

*Team:* Up to 6 persons

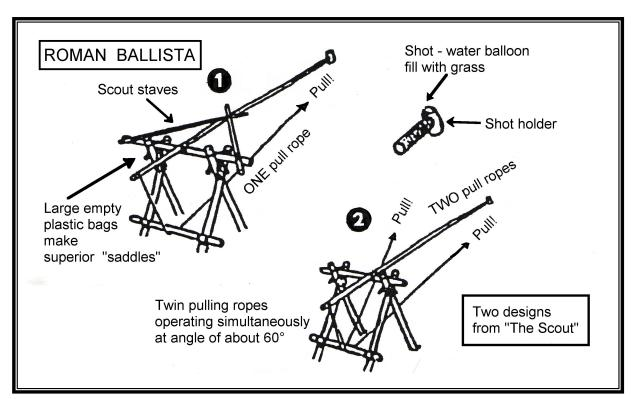
The Shot: Balloons will be provided.

*Method:* Construct the ballista where indicated by the marshall.

Result: A firing line is to be marked out and 3 shots to be fired for the greatest

distance.

<sup>\*</sup> Any team firing before instructed to, lends themselves to disqualification \* Points awarded for correct construction on site and distance fired.



**Note**: To protect the public - definitely NO water fights.

#### REGATTA

#### **GUIDES & SCOUTS**

#### Raft Rules and Regulations

#### 1. Construction

- i All units/troops must register with Regatta Controller **before starting** construction.
- ii Raft construction, place and time will be announced by the Regatta Marshall.
- iii Rafts to be made from drums (steel or plastic) with timber frames lashed together with rope or cord.
- iv There are to be no protruding items on any raft.
- v Each team entered are to build their own raft. No team may borrow a ready-built raft. **Rafts may NOT be partially built.**
- vi Each unit/troop can enter more than one raft.
- vii NO adult may assist with construction, but construction can be a group effort.
- viii Each raft can only be entered once in the line honours time trial heat. All heats are timed NO Finals.
- ix Rafts must be raced as decorated theme "Space"
- x Rafts may not be moved to the start without permission of the Regatta Marshall.
- xi All debris to be collected and removed.
- xii Craft not meeting construction rules may participate but will not be awarded points.
- xiii Fun races will be run after the timed races. No points will be awarded for these. **Remember: your raft may not survive more than one race.**

#### 2. Raft Propulsion

- i. Raft may be propelled by any method **except:** 
  - power driven ie fuelled motor system or batteries
  - attached oars or sails
- ii. All crew members must be wholly on the raft. Legs or arms only allowed in water once raft is under way.
- iii. Team to consist of not more than six.

#### 3. Safety

- i. P.F.D.s (Lifejackets) and closed in shoes **must** be worn (NO CROCS).
- ii. All rafts must be inspected for **safety** prior to launch
- iii. The Regatta Marshall has the right to exclude any raft from racing for safety reasons.



#### 4. Points

Points shall be awarded for:

- i Points out of 10 will be awarded in each of the following categories construction and decoration. Overall winner will be the team with the most points.
- ii Line Honours (Fastest time) for the **Gunnamatta Trophy**.
- iii In any dispute or protest that is not resolved by the Regatta Marshall, the decision of the Committee Representative will be final.

#### 5. Debris Removal

- All debris from any participating raft which may break up during an event or otherwise, must be completely removed from the water or beach by the crew.
- ii. It is the responsibility of each group to remove its own raft material from the Boree Regatta camping area.

#### **CANOE & KAYAK RULES**

#### Canoe Heats

- Canoe heats will be held in the following age groups
  - 11 Years 12 Years - 13 Years - 14 Years
- > Entrants to bring own P.F.D.s, if possible. P.F.D.'s to be shared with other campers.
- > Closed in shoes must be worn at all times at beach area. NO CROCS.
- Paddles for canoe races must be single not doubles.
- Canoe heats will be formed by a group of two from each registered group. Entrants to only participate in one age heat.
- > Canoes and kayaks to be returned to start line at end of each heat. Points will be deducted if groups ignore this instruction.

#### **Kayak Heats**

- Kayak heats will be held in the following age groups
  - 11/12 Years
  - 13/14 Years
- Kayak heats are for competent and experienced kayak paddlers only.
- ➤ Due to volume and access to watercraft, there will only be a maximum of 4 participants per unit/troop per age group.

#### **Kayak Marathon**

- Kayak marathon is for competent and experienced kayak paddlers only. All participants must pre-register before 7pm Saturday.
- For fairness, we can only allow one youth member per unit/troop to enter
- > Due to the limited number of craft and time, only 2 heats and 1 final will be run.
- Leaders/parents/helpers are needed to co-ordinate events.
- Leaders must be in attendance with their units/troops at the water.
- ➤ Kayak Marathon is planned for 7.30am Sunday morning (approximately)

#### **BIATHLON**

- Teams will each have 4 people.
- ➤ Races will be run in age groups 11/12 years, 13/14 years.
- Course to be set by the Regatta Marshall on the day.
- Race will be conducted according to the following legs:
  - First leg 1 person to run 100 metres
  - Second leg 2 people to paddle canoe (P.F.D.s **must** be worn).
  - Third leg 1 person to run 100 metres



## ENDEAVOUR BOREE REGATTA PROGRAM SENIOR GUIDES & VENTURER SCOUTS

Time	Saturday 19th October
9.30	OFFICIAL OPENING. ALL to attend
10.00	Senior Guides/Venturer Scouts and Leaders meet and greet
10.45	The 'Out of this World' Amazing Race - Bring a pen and your picnic lunch Bonus points will be awarded to teams that wear 'Space' or black & white themed outfits or costumes.
12.30	**LUNCH** (occurs off site)
13.00	Water Programme  – Get ready to test your galactic skills in the Space Oddyssey Canoe Race
16.00	Happy Hour – Every unit is to supply enough drinks and nibbles (chips/dips etc) to contribute to a feast in the Venturer/Senior Guide camping area. BYO cup.
18.00	Dinner
20.00	Super Challenge Beach Volleyball Bring along your head lamp to play a game of beach volleyball. You will need your wits about you as we play under the stars. Which unit will be the Galactic Champions?
23.30	Inside own campsite
23.59	LIGHTS OUT

## ENDEAVOUR BOREE REGATTA PROGRAM SENIOR GUIDES & VENTURER SCOUTS

Time	Sunday 20th October
7.00	Breakfast
8.30	Flag Break/Announcements. <b>ALL</b> to attend.
	Aquaman Galactic Surf Carnival - Extra points will be awarded for units that compete in a unit surf cap! Units will need to create teams of 4-6 to compete Bring along your favourite inflatable spacecraft.
12.00	**LUNCH**
	Activities continued
14.30	Dismantle campsites
	Super power pack up (Assist washing and loading canoes and kayaks)
16.00	CLOSING CEREMONY — Presentation of Awards

\*\*\*\*\*



#### **BOREE — CAMPCRAFT RULES and REGULATIONS**

#### **Camping Etiquette**

- 1. Camping only allowed in designated areas (as advised to the Registrar)
- 2. Respect campsite boundaries (leave space between sites)
- 3. Report to the Leader if entering another Group's campsite and ask for permission to visit
- 4. <u>Under no circumstance are males to be in female tents or females in male tents</u>
- 5. All youth members to be in their own campsite by 9.30pm (Venturers & Senior Guides 11.00pm)
- 6. All noise to cease by 10.30pm
- 7. Scout and Guide Associations no alcohol policies to be complied with
- 8. Sutherland Shire Council has designated Bonna Point Reserve an alcohol free area
- 9. Campsite to be left clean and tidy at all times
- 10. Take home your rubbish and recycling



#### **Cook Shield and Kurnell Trophy**

Marks will be awarded for the following:

#### 1. Tent Pitching

- i General appearance. Aspect.
- ii Tents to be erected as per individual design requirements.
- iii Storm guys not rubbing or touching tent or fly.
- iv Flies, when used, to be parallel to pitch of tent.
- v Tent pegs to be in line on cottage tents, regulation spacing on Bell tents or correctly spaced and placed on dome tents.

#### 2. Dining Flies — Hygiene

- i All food and utensils to be stored neatly and with regard to hygiene.
- ii All food to be stored securely to prevent pilfering by animals.
- iii Cooking or washing up waste to be disposed of correctly

#### 3. Good Housekeeping

- i Clothing, neat and tidy.
- ii Bedding, neat and dry, ground sheets under.
- iii Packs in line (dome or cottage tents) or stacked together in regulation manner (bell tents). Pack racks correct in bell tents.
- iv Wet towels, clothes or swimming gear must not be hung on tent guys. Clothes lines correctly built.
- v Points will be deducted for food scraps or other waste in tent area.
- 4. Patrol Spirit Evidence of patrol teamwork.
- 5. Every campsite to be clearly identified with the name of the unit/troop.

#### 6. General

- i Camp will be inspected both Saturday and Sunday throughout the day.
- ii Tents may not be struck before 12 noon Sunday without the permission of the Camp Wardens.
- iii All vehicles, except trailers, must be removed from park as soon as unloaded.



#### THE BOREE KNOTTING CHALLENGE

Tie a knot to beat the clock

The Guinness Book of Records lists the fastest time for tying the six classic Scouting knots:

- Reef
- Clove hitch
- Bowline
- Round turn & 2 half hitches
- Sheetbend
- Sheep shank

on individual ropes is 8.1 seconds!!!!

#### The Boree Knotting Challenge:

This challenge is open to all sections. Each Girl Guide or Scout unit/troop, can enter only ONE (1) person per section. This challenge is also open to leaders!

#### The Objective:

Is to tie six (6) knots using individual ropes in the fastest time (ropes supplied).

Perpetual trophy will be awarded – one for the Junior Girl Guides/Cub Scouts
- one for Girl Guides/Scouts

#### The Boree Knotting Challenge will be held:

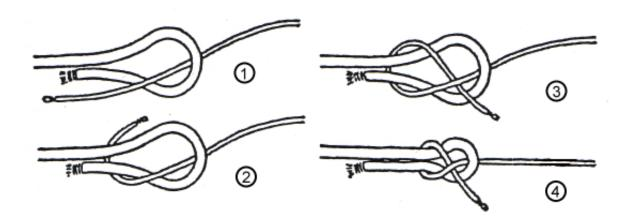
Saturday 19th at 16.00 near the hospitality tent.



#### **Sheet Bend**

This knot is used to join two ropes of unequal thicknesses, or to make a rope fast to a loop, as we do to fasten the halyard to the loop on a flag for hoisting. It is worth remembering that, in many cases, a sheet bend is a better knot for joining two ropes of the same thickness, than is a reef knot.

To make a sheet bend, a loop is formed with the thicker rope, and the thinner rope is passed through the loop (Figure 1). The thin rope is then taken right round the standing part and end of the thicker rope (Figure 2), tucked under as in Figure 3 and then tightened by pulling on the standing part of the thin rope, Figure 4. You can see how the thin rope jams against the loop of the thick rope to prevent it slipping.



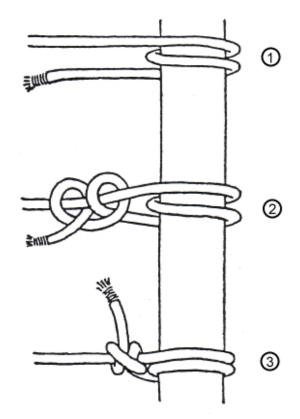
#### **Round Turn and Two Half Hitches**

This is a long name for a simple hitch for making a rope fast to a tree, spar, ring or another rope, and its name almost tells you how to make it.

Take a turn round your spar, or whatever you are going to make fast to, then another turn, as in Figure 1, and this is called a round turn.

With the end, make two half hitches on the standing part, making sure each half hitch is on the same way (otherwise you make a barrel hitch) — Figure 2.

Tighten up, making sure your round turn does not slip, by getting the half hitches snug against the round and spar (Figure 3).



#### **Clove Hitch**

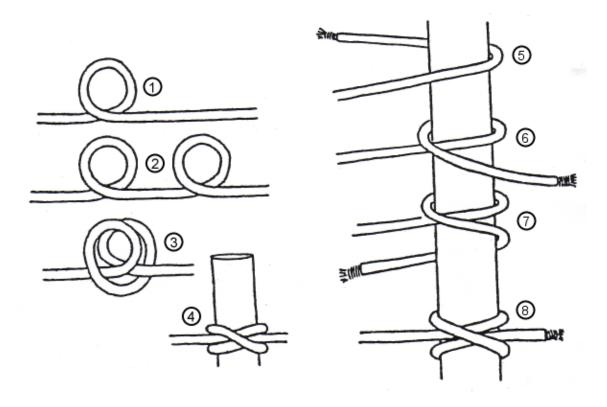
A most useful knot — for making a rope or cord fast to a spar or pole, for starting and finishing certain lashings, and for railing off kitchens, grease pits, etc, in a camp.

There are many ways of making a clove hitch.

The first is when you can use an end of the spar or stake, and want to make the hitch in the standing part of a long rope.

Make or "throw" two similar loops as in Figure 1 and 2, slide them together (Figure 3), slip them over the stake or spar, and pull on the cords on **each** side of the hitch to tighten (Figure 4).

To hold firmly, there should be tension on both sides of the hitch.



The second method is for making the hitch on the end of the rope, when you cannot get at the end of the spar, such as a tent pole or flagstaff.

Figures 5, 6, 7 and 8 show quite clearly how to do this, and to tighten it up, but you must remember to keep the rope turning in the same direction all the time, and to push the loops closely together before tightening.

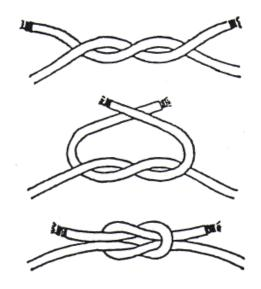
If you are using a smooth spar, like a tent pole, it is safer to make a half hitch with the end round the standing part.

#### Reef Knot

This is one of the oldest knots. It is a simple knot used for joining SMALL rope, cord or string and for finishing off a triangular bandage on an injured person. It fulfils all the conditions of a good knot because it:

- 1. Can be made quickly and easily.
- 2. Does its job properly.
- 3. Holds fast.
- 4. Does not jam.
- 5. Can be untied easily.

Remember, this knot is for joining the ENDS of ropes, so do not leave long ends to look untidy — although there must be enough to prevent it coming undone when the strain is put on.

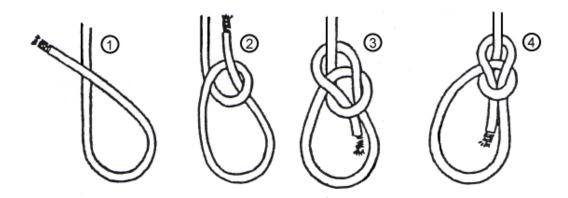


#### **Bowline**

The bowline is used for making a fixed loop in the end of a rope or cord or thinner material. This is a most useful knot, as it will not slip under strain, so is used in the end of a lifeline. More frequently, it is used to make a loop in the end of the rope on your flag to which you fasten your halyard with a sheet bend.

There are several ways of making a bowline, and here is an easy way — the method usually used by sailors.

Make a loop, as in Figure 1, turn the end through this loop, **keeping the end straight** all the time — thus forming a smaller loop (Figure 2). The end is then taken round behind the standing part, down through the small loop (Figure 3) and is then tightened

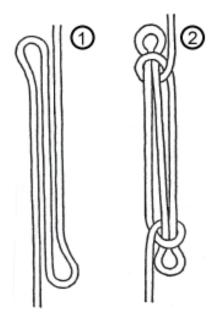


by pulling on the standing part (Figure 4).

Practise this knot frequently until you can do it very quickly. Then be sure you can do it with your eyes shut so you will be ready for any emergency.

#### **Sheepshank**

The sheepshank is used as a device for taking up the slack in a rope when both ends are secured, or to take the strain off a weak section of a rope. It is made by doubling the rope, as in Figure 1, with the damaged section in the centre of the fold. Then throw a loop or half hitch over each end (Figure 2) and pull to tighten. Always assume that you are using a long rope, so this knot is made without touching either end of the rope.





Another way to make this knot is to form three loops in the bight of the rope (Figure 3) as if you were forming a clove hitch, but with another loop added to the first two. If you have a weak portion of the rope, it must be in the centre of the middle loop. Now pull each side of the centre loop through the outer loops, as shown by the arrows, and pull to tighten, Figure 4.



There are several methods of securing this knot to prevent it from coming undone under strain. The simplest way is to put a light seizing, with a piece of whipping cord or thin sisal, on to each end loop with the standing part lying alongside it.



#### **TROPHIES - All Trophies are Perpetual**

JUNIOR GUIDES/CUB SCOUTS		
Boree		
Diamond Jubilee Shield	Boree Events Aggregate Points	Junior Guides
Ensign Shield	Boree Events Aggregate Points	Cub Scouts
Bundeena Trophy	Boree Participation Award	Open
Billie Green Trophy	Knotting Relay	Open
Regatta		
Kontiki Trophy	Raft Race - Line Honours	Open
Boree Regatta Gunnamatta Shield	Raft - Construction and Decoration	Open
Queen Neptune Trophy	Canoe Race Aggregate Points	Junior Guides
King Neptune Trophy	Canoe Race Aggregate Points	Cub Scouts
Regatta Shield	Biathlon Aggregate Points	Open
GUIDES / SCOUTS		
Boree		
Diamond Jubilee Shield	Boree Events Aggregate Points	Guides
Boree Shield	Boree Events Aggregate Points	Scouts
Kurranulla Shield	Boree Participation Award	Open
Regatta		
Gunnamatta Trophy	Raft Race - Line Honours	Open
Taren Point Shield	Raft Construction and Decoration	Open
Wanda Shield	Canoe Race Aggregate Points	Open
Burraneer Shield	Kayak Race Aggregate Points	Open
Port Hacking Trophy	Biathlon Aggregate Points	Open
Darook Cup	Kayak Marathon	Open
Matthew Flinders Trophy	Sailing in Bay	Open
Campcraft		
Cook Shield	Guide Campcraft	Guides
Kurnell Trophy	Scout Campcraft	Scouts
Keith Holle Trophy	Knotting Relay	Open
SENIOR GUIDES / VENTURER SC	OUTS	
Caringbah Trophy	Boree Events	Senior Guides
Endeavour Trophy	Boree Events	Venturers
Woolooware Shield	Regatta Events	Senior Guides
Cronulla Trophy	Regatta Events	Venturers
Bass Trophy		Open
Captain Cook Trophy		Open
ALL AGE GROUPS		
BP Trophy	Promise and Law	Open

#### TROPHIES

#### 2023 Winners

JUNIOR GUIDES/CUB SCOUTS

Diamond Jubilee Shield 1st Lugarno Junior Guides

Ensign Shield 2nd Sutherland (ARMCO) Cub Pack

Bundeena Shield Bundeena Junior Guides

Billie Green Trophy Rylan Perryman – 1st Caringbah Cub Pack

Kontiki Trophy 2nd Panania Cub Pack

Boree Regatta Gunnamatta Shield 2nd Enfield/1st Woollahra Paddington Cub Pack

Queen Neptune Trophy

1st Lugarno Junior Guides
King Neptune Trophy

2nd Enfield Cub Pack

Regatta Shield Not Awarded

**GUIDES / SCOUTS** 

Diamond Jubilee Shield 3rd Caringbah Guides
Boree Shield 1st Caringbah Scout Troop

Kurranulla Shield 2nd Sutherland (ARMCO) Scouts

Gunnamatta Trophy Not Awarded

Taren Point Shield 2nd Mortdale Guides Wanda Shield Drummoyne Scouts

Burraneer Shield Not Awarded
Port Hacking Trophy Not Awarded

Darook Cup Jake McAfee - 1st Caringbah Scouts

Matthew Flinders Trophy Not Awarded

Cook Shield 2nd Mortdale Guides Kurnell Trophy 2nd Panania Scouts

Keith Holle Trophy Ethan Liu – 2nd Sutherland (ARMCO) Scouts

SNR GUIDES / VENTURER SCOUT Awarded to

Caringbah Trophy Sutherland Shire Senior Guides
Endeavour Trophy 2nd Sutherland (ARMCO) Venturers

Woolooware Shield Georges River Senior Guides
Cronulla Trophy 1st Caringbah Venturers

Bass Trophy Kara Tattersall – 1st Caringbah Venturers

Captain Cook Trophy Not Awarded

**ALL AGE GROUPS** 

BP Trophy Michael Tattersall

#### THE SPACE CADETS CODE

- 1. Speak to other people; there is nothing as nice as a cheerful word of greeting.
- 2. Smile at people; it doesn't hurt to try.
- 3. Call people by name; the sweetest music to anyone's ear is the sound of their own name.
- 4. Be friendly and helpful; if you would like to have friends be friendly.
- 5. Be cordial, speak and act as if everything you do were a genuine pleasure.
- 6. Be genuinely interested in people; you can like everybody if you try.
- 7. Be generous with praise; be cautious with criticism.
- 8. Be considerate of the feelings of others; it will be appreciated.
- 9. Be thoughtful of the opinions of others; there are three sides to controversy yours, the other fellows' and the right one.
- 10. Be alert to give service; what counts most in life is what we do for others.

\* \* \* \* \* \* \* \* \* \*

### **Boree Regatta 2024**





Group/Unit	
Mobile contact number for owner of this vehicle	

Please leave this displayed on the dashboard against the Windscreen. It will help assist all owners of vehicles to be contacted if you are parked in the wrong area. Parking fines or towing costs are the responsibility of the car owner. Boree Committee take no responsibility.